JOB NAME

CONTACT

**ORDERING CODE** 



# **Square Downlight Xicato**

# **XICATO**









Trimless



Trimless Millwork

### **DESCRIPTION**

The NU4QD 4" recessed downlight by ALPHABET offers multiple cutting edge LED technologies, premium performance, thoughtful construction and pleasing aesthetics. Offered standard with premium dimming using EldoLED 1% flicker free drivers 120V-277V universal voltage. Several beam angles available, plus an optional high-efficiency BrightView diffused lens for smooth light distribution and obscured LED image

For the trim version, a minimalistic look is achieved with an ultrathin 1/16" trim that is only 5/16" wide. Color choices of both trim and bezel are offered for a customized look. For the trimless version, a perforated, mud up, regressed trim assembly provides for clean, trim free installation. Perforated mud frame's integrated lip helps guide the joint compound creating a sharp and clean opening

### **HOUSING**

Electrocoated 16-gauge cold-rolled steel provides enhanced structural reinforcement and rust prevention. Superior, UL-certified, injection-molded commercial-grade Lexan™ (PC) is used for the frame and regressed bezel trim. Lexan provides unmatched durability and impact resistance, and is tested for UV resistance and water exposure in outdoor applications. The thermally-advanced, anodized heat sink uses 6063 aluminum alloy. Wet location rated is offered standard. A 90-minute constant-power IOTA emergency battery backup is available.

An advanced mounting system allows for quick and secure installation with LED and driver serviceability from below the ceiling. The LED assembly uses die-cast aluminum mounting clamp grips (MCG) that swing out to tighten onto variable ceiling thicknesses. Integrated rubber feet on each MCG provide a non-slip vibrationresistant installation. The hidden MCG system is accessible from below ceiling by removing the snap-in lens/ bezel assembly with either the included suction cup or a screwdriver blade. Integrated bar hangers feature integral toothed nails, T-bar mounting slots with locking holes, tabs for joist positioning. Retrofit mounting option allows for installation from below ceiling by use of compact driver box. No risk damaging LED or bezel assembly during installation, these are installed during last steps. Fixture and driver are easily removed for servicing after install without damaging drywall.

MOUNTING DIMENSIONS	CEILING THICKNESS	CEILING CUTOUT
Trim	1/8" to 1-5/8"	4-1/4" square
Trimless	3/8" to 1-3/4"	4-1/2" square
Millwork (Trimless)	5/8" to 1-3/4"	4-1/4" square

New Construction		Mounting Length:		
Bar Hangers (included)		14-3/4" to 26"		
	Extension Kit p/n: K20266 (ordered separately, 1 per fixture)	Extends a pair of Bar Hangers Total Mounting Length: 29" to 48"		

- ETLus Listed to UL1598, cETL Listed to CSA C22.2 #250.0
- IP65 with lens Suitable for wet locations with lens Suitable for damp locations without lens
- Non-conductive, Lexan dead-front construction
- Made in the USA meets the requirements of the Buy American provision within the ARRA

RATINGS / CERTIFICATIONS	NC	RET	IC	ICAT	СР
Type non-IC	~	~			
Type IC			~	~	~
Chicago Plenum (CCEA)					~
Suitable for air handling plenums				~	~
Reduced airflow (with lens) ASTM E283	~	~	V	~	~

SDCM = 1X2 MacAdam Ellipse, Duv +/- 0.001, Lumen Maintenance: Loo > 55,000 hrs

# **XICATO XTM MODULE - ORDERING CODE**

		see page 5	
SERIES	NU4		
TYPE	QD QDT QDTMW	square downlight square downlight trimless square downlight trimless millwork	
LED	XTM19	Xicato XTM 19mm	
DELIVERED LUMENS	07LM 10LM 13LM 20LM 30LM 40LM	600 lm 860 lm 1120 lm 1720 lm 2570 lm 3430 lm	
сст	27K 30K 35K 40K	2700K 3000K 3500K 4000K	
CRI	83 98¹	83 CRI 98 CRI	
REFLECTOR & LM MULTIPLIER	HE60 HE70 HE80 D65 S60 WH80	60° high efficiency diffused lens (0.97) 70° high efficiency diffused lens (0.94) 80° high efficiency diffused lens (0.98) 65° diffused with clear lens (0.98) 60° specular with clear lens (1.00) 80° brilliant white with clear lens (0.99)	
NO LENS OPTION	NL <sup>4</sup>	no lens	
VOLTAGE	120 UNV	120V 120V-277V	
DIMMING	DIM10 <sup>5</sup> DIM10Z <sup>5</sup> DALI <sup>5</sup> DALIZ <sup>5</sup> DMXZ LTE <sup>8</sup> LUTP <sup>9</sup>	eldoLED flicker free 0-10V dimming to 1% eldoLED flicker free 0-10V dimming to 0% eldoLED flicker free DALI dimming to 1% eldoLED flicker free DALI dimming to 0% DMX dim to zero Lutron Hi-lume 2-Wire (Triac) dimming to 1% Lutron Hi-lume Ecosystem dimming to 1%, Soft-on & Fade-to-Black Lutron Hi-lume Premier Ecosystem dimming to 0.1%, Soft-on & Fade-to-Black	

leading & trailing edge dimming (Triac/ELV)

new construction with ceiling fitting plate

insulation contact housing insulation contact/airtight housing

to trimless option. Do not include in trimless ordering code

emergency battery backup, 90 minutes at 7W to LED emergency battery backup, 90 minutes at 12W to LED

chicago plenum housing retrofit, no ceiling fitting plate

black

bronze

wheat

white

bronze

wheat

white matte chrome

matte chrome

# ORDERING CODE

Follow the steps to specify your fixture, example:

ELV6

NC IC<sup>2</sup>

ICAT<sup>2</sup> CP<sup>2</sup>

RET

WH

BZ WT

WH

MC

EM77

EM123,7

Not applicable

MOUNTING

**OPTIONS** 

TRIM

COLOR

**BEZEL** 

COLOR

**ELECTRICAL** 

OPTIONS

NU4 - QD - XTM19 - 13LM - 35K - 98 - HE60 - 120 - DIM10 - NC - WH - WH - EM7

XTM19 (LED)	POWER		
DELIVERED LM	W (83 CRI)	W (98 CRI)	
600	10	11	
860	12	15	
1120	17	21	
1720	26	33	
2570	37	43	
3430	49	N/A	

Power Factor ≥ 0.9

- NOTES

  1. 98CRI not available for 40LM.
  2. IC/ICAT/CP not available for 98CRI in 30LM or 83/98CRI in 40LM.
  3. EM12 not available for 83CRI in 07LM, 10LM or 13LM.
  4. No lens option available for 850, D65, or WH80 and is damp location rated.
  5. Driver uses logarithmic dimming curve as standard. For linear dimming curve add "LIN" after dimming code, i.e. DIMTOLIN.
  6. Triac/ELV dimming available for 83/98CRI in 10LM, 13LM, 20LM, & 83CRI only in 30LM. Dimmable to <10% in 10LM, 13LM.
  Dimmable to <10% in 20LM, 30LM.
  7. For integrated test switch add "ITS" after emergency backup code, i.e. EM12ITS. Test switch is mounted in the bazel of the fixture.

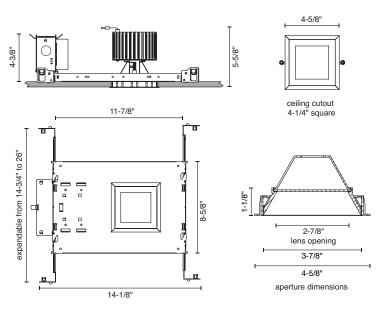
- LTE/LUT not available in 40LM.
  LUTP not available in 20LM, 30LM, or 40LM.

NU4QD

# **MOUNTING OPTIONS**

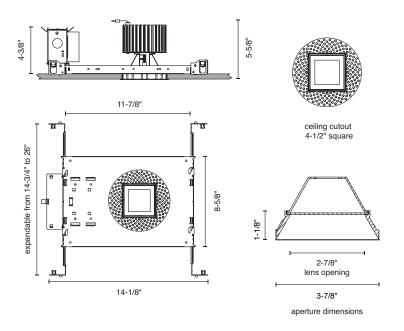
### **NC - NEW CONSTRUCTION**

**TRIM** 



# **NC - NEW CONSTRUCTION**

**TRIMLESS** 





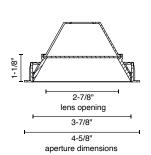
# **MOUNTING OPTIONS (CONTINUED)**

### **TRIMMED**



ceiling cutout 4-1/4" square

ceiling thickness 1/8" to 1-5/8"

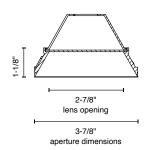


### **TRIMLESS**



ceiling cutout 4-1/2" square

ceiling thickness 3/8" to 1-3/4"

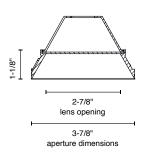


## **MILLWORK**



ceiling cutout 4-1/4" square

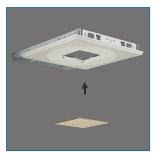
ceiling thickness 5/8" to 1-3/4"



### **TRIMLESS**



1. Fasten mud frame to ceiling.



2. Insert protective cover (included). Apply joint compound over the mud frame.



3. Install LED assembly.



4. Install bezel.

# TRIMLESS MILLWORK



1. Insert Millwork Mounting Bracket using the included Plastic Spacer for proper depth positioning.



5. Insert Bezel to finish the installation.



2. Use the included C-Clamps to temporarily hold the Plastic Spacer in position. Fasten the included wood screws into the Mounting Bracket using a right-angle impact driver (supplied by others).





3. Remove Plastic Spacer.



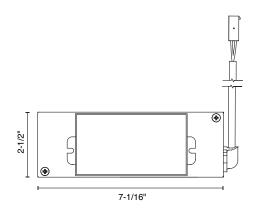
4. Install Luminaire.

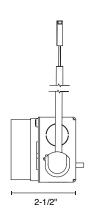


# **MOUNTING OPTIONS (CONTINUED)**

# **RET - RETROFIT**

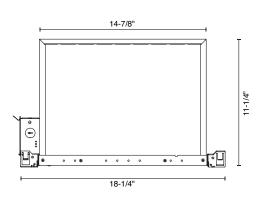
TRIM/TRIMLESS

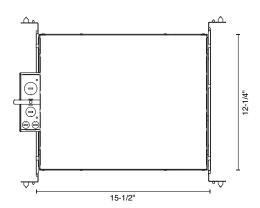




# IC1 - INSULATION CONTACT HOUSING

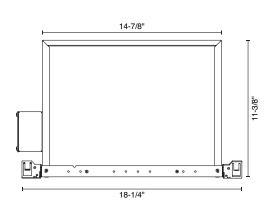
TRIM/TRIMLESS

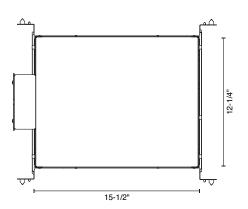




# **CP - CHICAGO PLENUM ICAT - INSULATION CONTACT / AIR TIGHT**

TRIM/TRIMLESS





1 Consult factory for smaller IC Housings when selecting lower lumen packages.

110-180

0-180

1.35

772.16

N.A.

N.A.



# **ENERGY STAR - ORDERING CODE**

ENERGY STAR - URDERING CODE			
SERIES	NU4		
TYPE	QD QDT QDTMW	square downlight square downlight trimless square downlight trimless millwork	
LED	XTM19	Xicato XTM 19mm	
DELIVERED LUMENS	10LM 13LM	860 lm 1120 lm	
сст	27K 30K 35K 40K	2700K 3000K 3500K 4000K	
CRI	83 90	83 CRI 90 CRI	
REFLECTOR & LM MULTIPLIER	HE60 HE80 S60 WH80	60° high efficiency diffused lens (0.97) 80° high efficiency diffused lens (0.98) 60° specular with clear lens (1.00) 80° brilliant white with clear lens (0.99)	
VOLTAGE	120 277	120V 277V	
DIMMING	DIM10	eldoLED flicker free 0-10V dimming to 1%	
MOUNTING OPTIONS	NC IC RET ICAT	new construction with ceiling fitting plate insulation contact housing retrofit, no ceiling fitting plate insulation contact/airtight housing	
TRIM COLOR	WH Not applicable to	White Utimless option. Do not include in trimless ordering code.	
BEZEL COLOR	WH	white	
ELECTRICAL OPTIONS	ES	energy star	

### - ORDERING CODE -

Follow the steps to specify your fixture, example: NU4 - QD - XTM19 - 13LM - 27K - 90 - S60 - 120 - DIM10 - IC - WH - WH - ES

Zonal Lumen Summary				Zonal Lumen Summary	
Zone	Lumens	%Lamp	%Fixt	Zone	Lumens
0-20	252.91	N.A.	32.80	0-10	72.35
0-30	459.52	N.A.	59.50	10-20	180.56
0-40	642.52	N.A.	83.20	20-30	206.61
0-60	744.53	N.A.	96.40	30-40	183.00
0-80	766.28	N.A.	99.20	40-50	82.20
0-90	768.79	N.A.	99.60	50-60	19.81
10-90	696.44	N.A.	90.20	60-70	13.39
20-40	389.61	N.A.	50.50	70-80	8.36
20-50	471.81	N.A.	61.10	80-90	2.50
40-70	115.41	N.A.	14.90	90-100	1.15
60-80	21.75	N.A.	2.80	100-110	0.88
70-80	8.36	N.A.	1.10	110-120	0.60
80-90	2.50	N.A.	0.30	120-130	0.35
90-110	2.02	N.A.	0.30	130-140	0.15
90-120	2.63	N.A.	0.30	140-150	0.11
90-130	2.97	N.A.	0.40	150-160	0.08
90-150	3.23	N.A.	0.40	160-170	0.05
90-180	3.37	N.A.	0.40	170-180	0.02

0.20

100.00

